

Kitchen Sinks & Built-in Kitchen Appliances

Leader in Lifestyle Kitchen Products

Brand Building through Innovation & Technology



Investor Presentation
August 2022

Safe Harbor

This presentation and the accompanying slides (the "Presentation"), which have been prepared by **Acrysil Limited.** (the "Company"), have been prepared solely for information purposes and do not constitute any offer, recommendation or invitation to purchase or subscribe for any securities, and shall not form the basis or be relied on in connection with any contract or binding commitment whatsoever. No offering of securities of the Company will be made except by means of a statutory offering document containing detailed information about the Company.

This Presentation has been prepared by the Company based on information and data which the Company considers reliable, but the Company makes no representation or warranty, express or implied, whatsoever, and no reliance shall be placed on, the truth, accuracy, completeness, fairness and reasonableness of the contents of this Presentation. This Presentation may not be all inclusive and may not contain all of the information that you may consider material. Any liability in respect of the contents of, or any omission from, this Presentation is expressly excluded.

This presentation contains certain forward looking statements concerning the Company's future business prospects and business profitability, which are subject to a number of risks and uncertainties and the actual results could materially differ from those in such forward looking statements. The risks and uncertainties relating to these statements include, but are not limited to, risks and uncertainties regarding fluctuations in earnings, our ability to manage growth, competition (both domestic and international), economic growth in India and abroad, ability to attract and retain highly skilled professionals, time and cost over runs on contracts, our ability to manage our international operations, government policies and actions regulations, interest and other fiscal costs generally prevailing in the economy. The Company does not undertake to make any announcement in case any of these forward looking statements become materially incorrect in future or update any forward looking statements made from time to time by or on behalf of the Company.

Q1 FY23 Highlights









Message from Chairman & MD



Commenting on the Results, Mr. Chirag Parekh, Chairman & Managing Director said, "We have continued to embark on our growth journey despite rising inflation and ongoing geo-political tensions. We have clocked total income growth of 73% YoY & 22% QoQ. Our total income growth was attributed to strong growth in domestic markets and healthy order book in exports market supported by entry into newer geographies.

Recent marketing campaigns coupled with increased dealer network has facilitated growth in domestic market while we continue to maintain decent order book for exports. Our partnership with Ikea has further strengthened with IKEA doubling our current supply. Additional production and supplies started in July, 2022. This extension of order by IKEA is a testament of our commitment to meet scheduled delivery and product quality standards. We are continuously striving towards building new partnerships and tie-ups in International markets.

The company has completed capacity expansion of 160,000 units of quartz kitchen sinks and commercial production commenced from 28th June 2022 onwards. This additional capacity shall enable us to serve demand from domestic as well as international market.

With our belief of nurturing localization, we have collaborated with famous Bollywood celebrity Vaani Kapoor for branding and promotion activities which has enhanced the visibility and translated into favourable response for our lifestyle kitchen products.

The acquisition of Tickford Orange limited, holding company of its operating subsidiary Sylmar Technology Limited, have strengthened our presence in UK market and opened new channels for selling our kitchen sinks. We are in process on integrating the same and are confident of realizing synergies from the same in coming quarters.

At Acrysil, we believe that with our vast product range, recent acquisition, additional capacity and enhanced focus on domestic sales, we are confident of maintaining growth momentum in the business. We believe in innovating and providing differentiated products to our end customers. Our endeavour is to make Acrysil an undisputed leader in lifestyle kitchen products and conquer newer geographies."

Q1 FY23 Highlights: Sustained Momentum in Business

Domestic business has increased by 117% YoY to Rs. 38 crores for Q1 FY23 contributing 22.2% of the revenue. Company has witnessed substantial demand in domestic market and going ahead, expect momentum to continue in domestic market

Company Increased dealer network in domestic market from 1,500 to 1,880 dealers during Q1 FY23 and plans to increase by ~3,000 by end of FY23

Exports* business has increased by 25% YoY to Rs. 100 crores for Q1 FY23 contributing 72% of the revenue. Company has strengthened its presence in newer geographies of Australia, New Zealand, Singapore, Vietnam, Gulf countries and other South East Asian countries

Company's order to IKEA for supply of Quartz kitchen sinks has been doubled. Production and supplies of additional order started in July 2022

Capacity expansion of 160,000 units of quartz kitchen sinks completed in June 2022. The total manufacturing capacity now stands at 10,00,000 units p.a. Commercial production commenced from 28th June 2022

Further, board has approved 3 MW Solar plant to be set up in Bhavnagar, Gujarat for captive use. This is in addition to existing 0.44 MW solar power plant

EBITDA margin for the quarter stood at 20.1%. Margins in core business continue to remain at similar levels as compared to Q4, however, blended margins appear lower on account of consolidation of Sylmar Technology Limited, which had lower operating margins

Our exports order book continues to be at normal levels with sustained uptick in demand for our products. However, exports sales may witness some moderation in Q2 FY23 owing to macro challenges and revenge travel trends in Exports market.

On a full year basis, company will continue to witness healthy growth in overall business

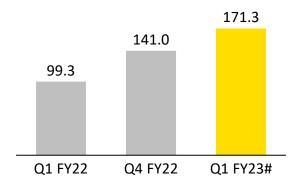
Owing to stabilisation of freight costs and softening of input costs, we expect to maintain healthy margins and profitability going forward

*STL which got consolidated from Q1 FY23, is excluded from exports revenue

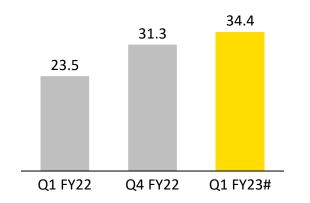
Consolidated: Q1 FY23 Performance

Rs. Crores

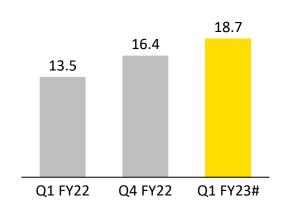




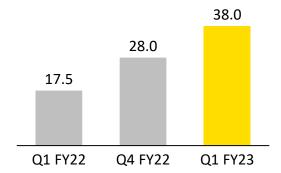
EBITDA^ (Rs. Crs)



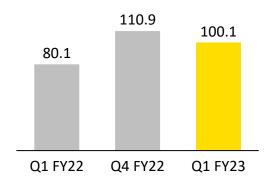
PAT After MI (Rs. Crs)



Domestic Revenue (Rs. Crs)



Exports Revenue **(Rs. Crs)

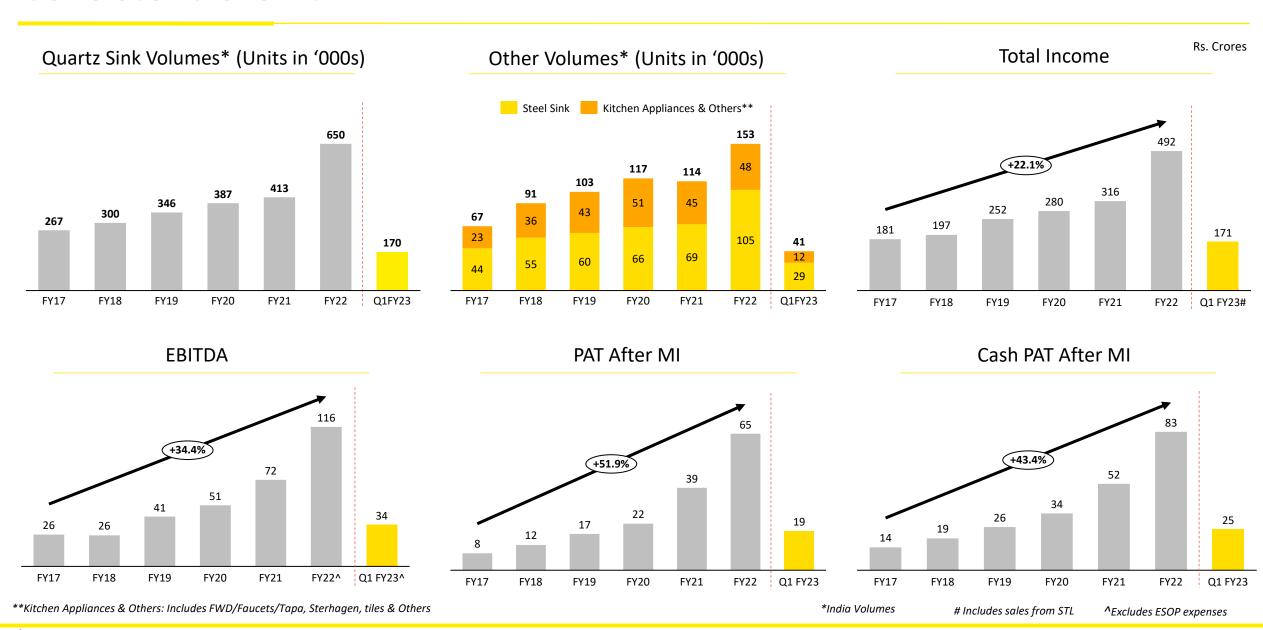




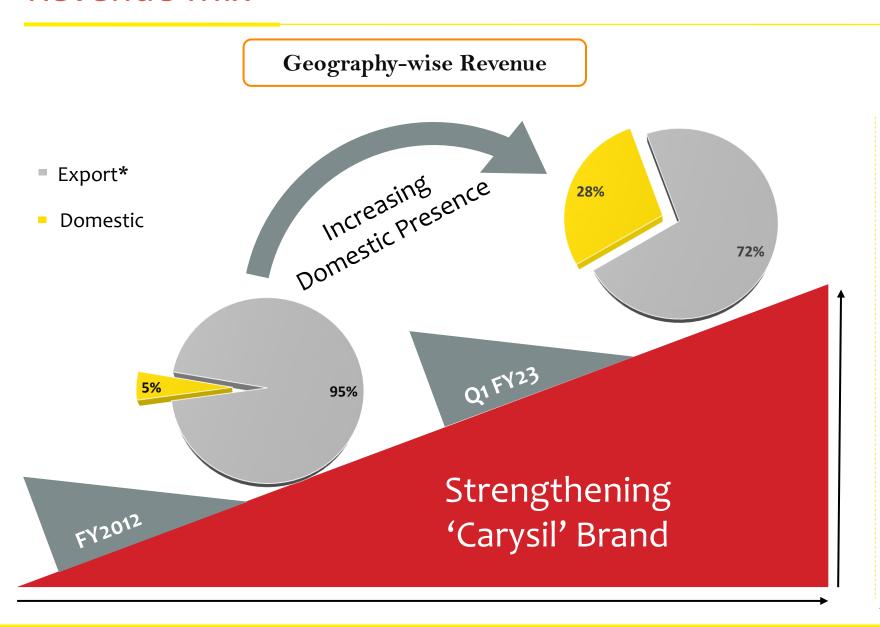
[#] Consolidated STL from Q1FY23

^{**}STL which got consolidated from Q1 FY23, is excluded from exports revenue

Consistent Growth



Revenue Mix



Product-wise Revenue Q1 FY23 61% 19% Quartz Sink Steel Sink Appliances & Others Solid Surface Worktops **FY22** 77% Quartz Sink Steel Sink Appliances & Others





Consolidated Profit & Loss

Particulars (Rs. Crs.)	Q1 FY23	Q1 FY22	Y-o-Y	Q4 FY22	Q-o-Q
Revenue	171.3	97.5		138.9	
Gain / (Loss) on Foreign Exchange	0.0	1.8		2.0	
Total Income	171.3	99.3	73%	141.0	22%
Raw Material	89.8	43.6		58.1	
Employee Expenses	10.4	6.2		8.7	
Other Expenses	36.7	26.0		42.8	
EBITDA	34.4	23.5	46%	31.3	10%
EBITDA Margin (%)	20.1%	23.7%		22.2%	
ESOP expense	0.7	0.6		1.1	
Other Income	0.1	1.0		0.2	
Depreciation	6.0	3.6		5.0	
EBIT	27.9	20.4	37%	25.4	10%
EBIT Margin (%)	16.3%	20.5%		18.0%	
Finance Cost	3.0	1.9		3.4	
Profit Before Tax	24.9	18.4	35%	22.0	13%
Tax	6.1	4.9		5.5	
Profit After Tax	18.8	13.5	39%	16.5	14%
PAT After Tax Margin(%)	11.0%	13.6%		11.7%	
MI	0.1	0.1		0.2	
PAT After MI	18.7	13.5	39%	16.4	14%
PAT After MI Margin(%)	10.9%	13.5%		11.6%	



Standalone Profit & Loss

Particulars (Rs. Crs.)	Q1 FY23	Q1 FY22	Y-o-Y	Q4FY22	Q-o-Q
Revenue	108.4	78.7		110.9	
Gain / (Loss) on Foreign Exchange	0.0	1.7		1.9	
Total Income	108.4	80.4	35%	112.9	-4%
Raw Material	46.3	34.7		43.2	
Employee Expenses	6.6	4.3		6.5	
Other Expenses	31.3	22.8		38.0	
EBITDA	24.2	18.6	30%	25.2	-4%
EBITDA Margin (%)	22.3%	23.1%		22.3%	
Esop Expenses	0.5	0.4		0.8	
Other Income	0.1	5.3		0.2	
Depreciation	5.2	3.4		4.7	
EBIT	18.6	20.1	-7%	19.9	-6%
EBIT Margin (%)	17.2%	25.0%		17.6%	
Finance Cost	2.1	1.8		3.0	
Profit Before Tax	16.6	18.3	-10%	16.9	-2%
Tax	4.2	4.1		4.4	
Profit After Tax	12.3	14.2	-14%	12.5	-2%
PAT After Tax Margin(%)	11.4%	17.7%		11.1%	

Other income for Q1FY22 includes dividend of Rs. 4.44 Crores received from UK subsidiary



Capex Update

Capacity Expansion of Quartz Kitchen Sinks

Capacity Expansion of 100,000 units announced in February 2021 Capex Expansion of Additional 140,000 units announced on 28th June 2021 Capex Expansion of Additional 160,000 units announced on 30th August 2021 Capex Expansion of Additional 200,000 units announced on 11th November 2021

- Capacity Expansion of 100,000 units was completed and commercial production commenced from 14th June 2021
- The manufacturing capacity of Quartz Kitchen Sinks has increased from 600,000 units to 700,000 units p.a.
- Capex of ~ Rs.30 crores

- Capacity Expansion of 140,000 units was completed and commercial production commenced from 25th October, 2021
- The manufacturing capacity of Quartz Kitchen Sinks has increased from 700,000 units p.a. to 840,000 units p.a.
- Capex of ~ Rs.15 crores

- Further Expansion of production capacity by an additional 160,000 units p.a completed. Taking the overall capacity to 1,000,000 sinks
- Commercial production commenced from 28th June, 2022
- Capex of ~ Rs. 38 crores

- Further Expansion of production capacity by an additional 200,000 units p.a at Bhavnagar taking the overall capacity to 1,200,000 sinks
- Proposed capex of ~Rs. 30 crores
- Project likely to be completed by Q3 FY23

Capacity Expansion of Stainless Steel Sinks

Capacity Expansion of 90,000 units of Stainless Steel Sinks

- The Company is doubling production capacity of stainless steel sink from the 90,000 units p.a to 180,000 units p.a.
- Proposed capex of ~
 Rs.11 crores
- Commercial production expected to commence by end of September, 2022

Company Overview









Numero Uno Position

Only
Manufacturer with Schock
Technology (Germany)

In Asia in Quartz Sink

Introduced

Physical Vapor Deposition (PVD)
Technology

For metallic finish of stainless steel sinks

Certification for

ISO 9001:2015, ISO 14001:2015 ISO 45001:2018

Quartz Sink Capacity

10,00,000* sinks per annum

Brands

"CARYSIL" & "STERNHAGEN"

Exports

55+ countries worldwide

State of art Showroom cum

Experience center in Ahmedabad

& Mumbai

PAN India presence

1,880 dealers,

80+ Galleries,

82+ Distributors

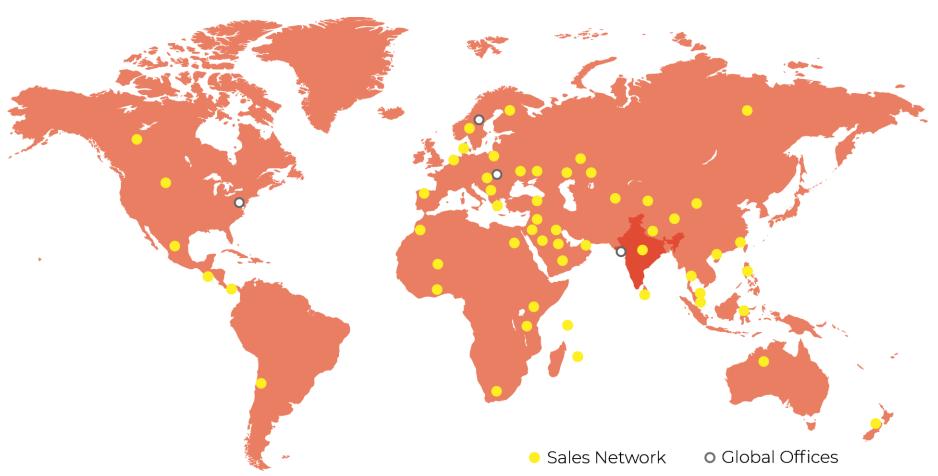
Exclusive product galleries for 'Carysil'

^{* 1,60,000} units of capacity expansion completed in June 2022



Products with Global Standards sold in 55 Countries

Company presently exports to over 55 countries. Plan to expand further by acquiring new customers and penetrating in new geographies



- ✓ We have strengthened our presence to newer geographies Australia, New Zealand, Gulf countries, Southeast Asia, China, Singapore, Turkey, Vietnam
- Witnessing huge traction in business from these geographies

Map not to scale. All data, information and maps are provided "as is" without warranty or any representation of accuracy, timeliness or completeness

Our Distribution Model

International

Significant Presence in UK Market

STRATEGIC Acquisition of Homestyle Products Limited

(now known as Acrysil Products Limited - A kitchen products distribution company)

with 100% Stake

Outsources and sells it to the Top Customers

Key Alliances with partners in USA, Israel, Denmark & Germany

Increase in Market Presence and Visibility

Acquisition of 'Tickford Orange Limited', holding company of its operating subsidiary 'Sylmar Technology Limited' By Acrysil UK with 100% stake (Acrysil UK, wholly owned subsidiary of Acrysil Ltd.)

Manufacturer, distributor & customizer of solid surface products for kitchen & bathroom

Long standing client base with leading high street names like Selco, Homebase, Hafele, Magnet, Moores, Fairline

Gain access to customer base opening up cross selling opportunities

Domestic

Strong Foothold in India





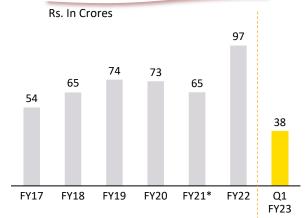






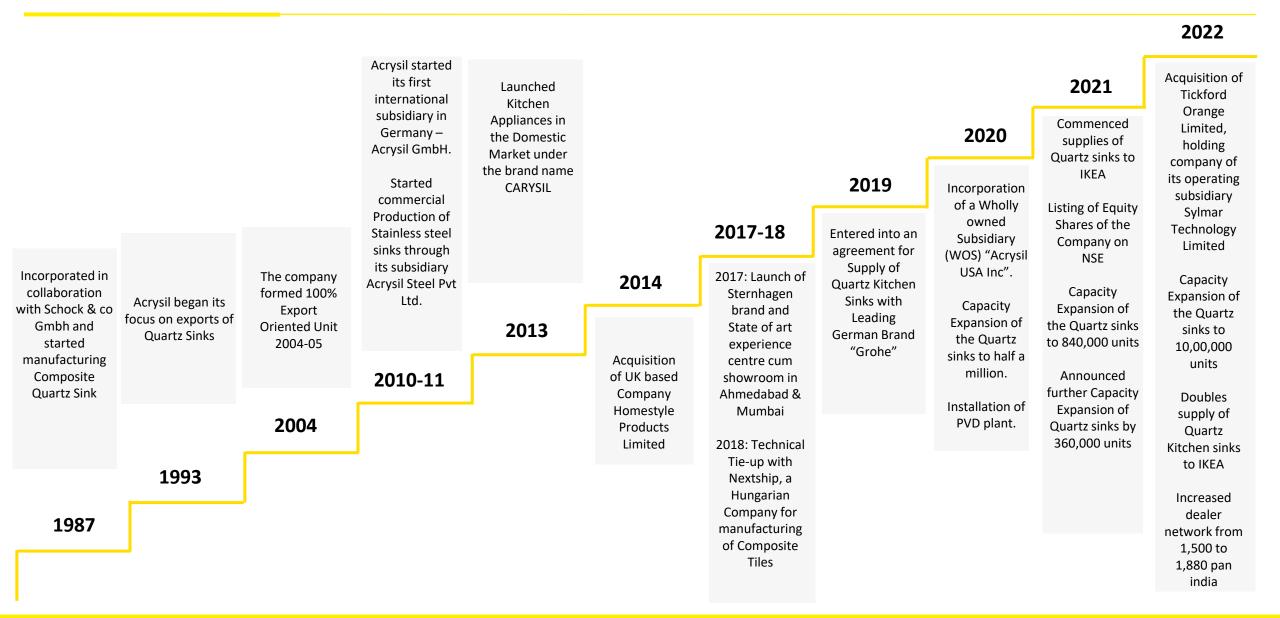
Domestic Revenue

High Demand of **Modular Kitchen** & **Consumer Preference** towards adding **Aesthetic Value to** the Kitchen



*Q1FY21 performance was impacted by lockdowns induced due to 1st wave of Covid-19

Acrysil – Over the Years



Pillars of Integrated Business



Brand

- Brand promotion on TV and in print, along with exposure through sponsorship of events like Times Food and MasterChef Australia
- Introduced a new top-of-the-line brand titled 'Tek Carysil', featuring kitchen sinks, faucets and appliance that represent a revolution in design, style and quality
- Vision is to build global brands



Manufacturing Facilities & Technology

- Quartz Sinks: 10,00,000 pa*, Stainless Steel: 90,000 pa and Appliances: 7,000 pa
- Enjoy in-house capability extends to manufacturing and assembling chimneys, hobs, hob-tops and food waste disposers
- Technology: Only company in India and Asia and among 4 companies globally to have the technology to manufacture Quartz Sinks with Schock Technology



Distribution Network Gallery

- The acquisition of 100% stake in a distribution company: Homestyle Product Limited, in UK which outsources sinks and sells to the top customers
- Another acquisition in UK: Tickford Orange Limited, holding company of its operating subsidiary 'Sylmar Technology'. Leading player in UK solid surface market
- Vital access to key customers based in markets in Europe and UK
- Current Domestic Market : ~1,880 Dealers, ~85 Galleries & 82 distributors



Product Basket

- Offers a wide range of cutting edge technology products to customers based on their needs
- Continue to hold the market's attention with new product categories, new launch events, new technologies, and new models

* 1,60,000 units of capacity expansion completed in June 2022



Board of Directors



Mr. Chirag A. Parekh Chairman and Managing Director

He holds a BBA Degree from premier 'European University' After joining the company in 1993, he successfully steered it to become one of the leading brands increasing the turnover from Rs. 3.5 Crores in 1993 to Rs. 310 crores in 2021. He heads the company as the managing director since 2008



Mr. Jagdish R. Naik Independent Director

A Chartered Accountant, was a partner of a reputed Accounting firm - M/s S.V. Ghatalia & Associates for more than 9 years . Presently, he advises many companies on corporate matters. He is a Corporate Advisor to Excel Industries Limited, Transpek Silox Industry Limited and Shah Granites Group of Companies



Dr. Sonal Ambani Independent Director

A Ph.D in business management and an MBA in marketing and finance She also holds two patents granted in the US, namely, 'Systems and Method for providing Financial Services to children and teenagers' and ' Purchase management system and electronic receipts'



Mr. Pradeep Gohil Independent Director

A highly qualified professional, has been associated with various organisations. He is also associated with the Rotary Club, Bhavnagar. He has experience in the field of chemical engineering for more than 35 years



Mr. Ajit Sanghvi Independent Director

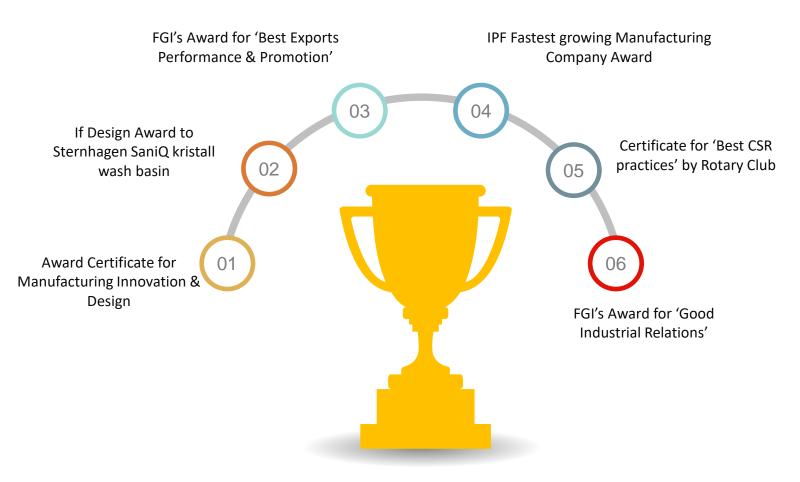
A Chartered Accountant, has extensive experience in financial service industry and stock broking. He serves as a director of Sterling Consultancy Services Pvt. Ltd., Hrisal Investment Advisors Pvt. Ltd., MSS Securities Pvt. Ltd. And Harileela Investrade Pvt. Ltd.



Mr. Rustam Mulla Independent Director

LLB, Advocate and he has been involved in a wide spectrum of legal practice over the last 20 years. He is a Founding Partner at M/s Desai Desai Carrimjee & Mulla (DDCM)-Advocates & Solicitors, Mumbai. His core areas of practice: Corporate Law, Property & Realty Laws, Dispute Resolution, arbitration and commercial Litigation .

Awards & Certifications









Marketing campaign for 'Carysil' Brand

- > Acrysil has signed Bollywood celebrity 'Vaani Kapoor' for new marketing campaign #TheHeartofMyHome for its 'Carysil' Brand
- ➤ Under the 'Carysil' brand, company sells lifestyle kitchen sinks and built-in appliances
- > Campaign #TheHeartofMyHome unveils a new range of built-in appliances that showcases the cutting edge innovation and design that Carysil has always pioneered
- > The association of Vani Kapoor will help the company to strength its brand position and create a brand recall for lifestyle products among the youth in the domestic market
- > The Company has always emphasized on the importance of manufacturing high quality new age products which are targeted towards meeting the increasing demand of quality and aesthetics

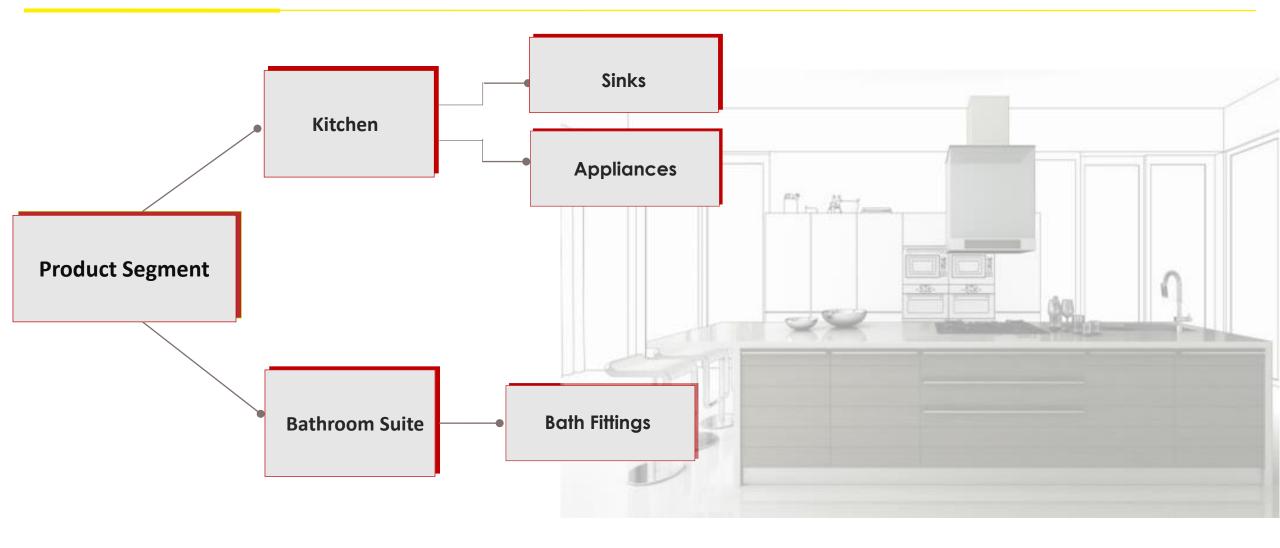








Increasing Product Portfolio



Sinks









Only Company to make Quartz Sinks in Asia with German Technology



among a few companies worldwide: manufacturing quartz kitchen sinks to global standards of quality, durability and visual appeal



4 plants having a combined capacity of 10,00,000* **Quartz kitchen** sinks annually. Further increase of 2,00,000 units in progress

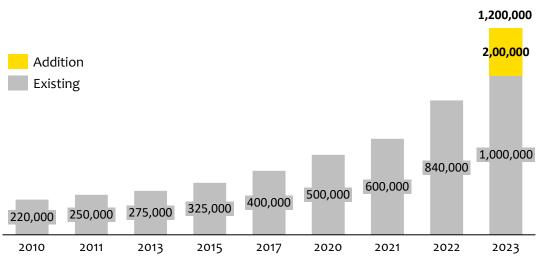


Developed more than 150+ models to cater to various segments and markets



The brand is available in 1,880 outlets, and is a preferred choice of builders and Modular Kitchen Studios in the premium segment

Capacity of Quartz Sinks (per annum)



High Margin +Product

Asset Turnover ~3 times

Longevity of **Assets Moulds** ~15 years

Huge Market Potential for Quartz Sinks

"Globally there are only 4 players producing Quartz Sinks with schock technology. 80-85% of the industry makes use of Stainless Steel and only 8-10% makes use of Quartz Sinks"

* 1,60,000 units of capacity expansion completed in June 2022



Stainless Steel Sinks – Quadro Sinks the Focus Area



Stainless-Steel Sinks

Contribution: 10% to Consolidated revenue*



Production Capacity

90,000 sinks per annum^



Target Market for Quadro (Designer) Sinks

Caters to high end segment who are willing to pay a premium for superior quality, design and finish



Innovation

New innovative products like Micro Radius and Square Sinks



Acquisition of a distribution company

In the UK will help selling to the top customers in that country; boosting exports







^{*} Q1 FY23 Consolidated Revenue

[^] Expansion of additional 90,000 units is expected to commence by September 2022

Kitchen Appliances









Kitchen Appliances – Multifold Growth Opportunity

Product Portfolio

Chimneys















Cooking Range



Built in Ovens



Micro Wave Owens





Manufacturing and Trading of Appliances

Expansion of Appliances Range

Constant Innovation,
Research, Development &
Design





Poised to become a significant player in the overall Kitchen Segment:


People are looking to give personality to their kitchens and bathrooms through
use of OUR Appliances and Products

* Q1 FY23 Consolidated Revenue



Bath Segment









Bath Segment – Synergetic Move to Leverage Quartz Technology

FUNDAMENTALS OF THE BUSINESS



Product Details

Sternhagen washbasins are made from Sani-Q, designed by EMAMIDESIGN Launched its luxury brand Sternhagen via its wholly owned German Subsidiary 'Acrysil GmbH'



Branding Range of Products

Premium Sanitary Ware, Fittings, Highlighter Tiles



Synergy

Synergy in Quartz

Sink Technology
helped in
developing
patented high
quartz material to
take bathroom
design to new level



Innovation

Developed full bathroom concepts and will shortly launch the whole range of bathroom products, including Fittings, WCs, etc.



Achievements

Achieved many international awards including prestigious Red Dot Award

STERNHAGEN

GERMANY

- Brand owned by Acrysil's Wholly owned Subsidiary in Germany, 'Acrysil GmbH'
- 60+ Showrooms & SIS for displaying the products





One Stop Solution for all Bath Products



Business Model

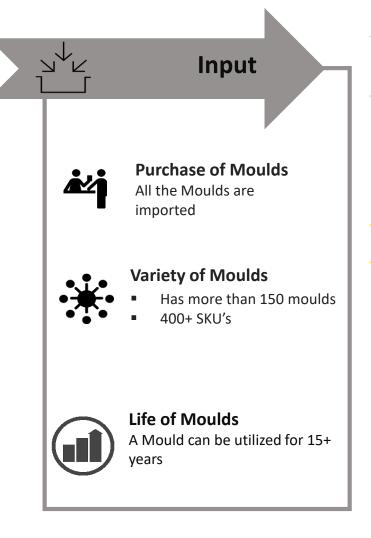








Moulds an Integral Part of Manufacturing Process





Processing



Place: Bhavnagar, Gujarat





Output



Production Capacity 10,00,000* units per annum



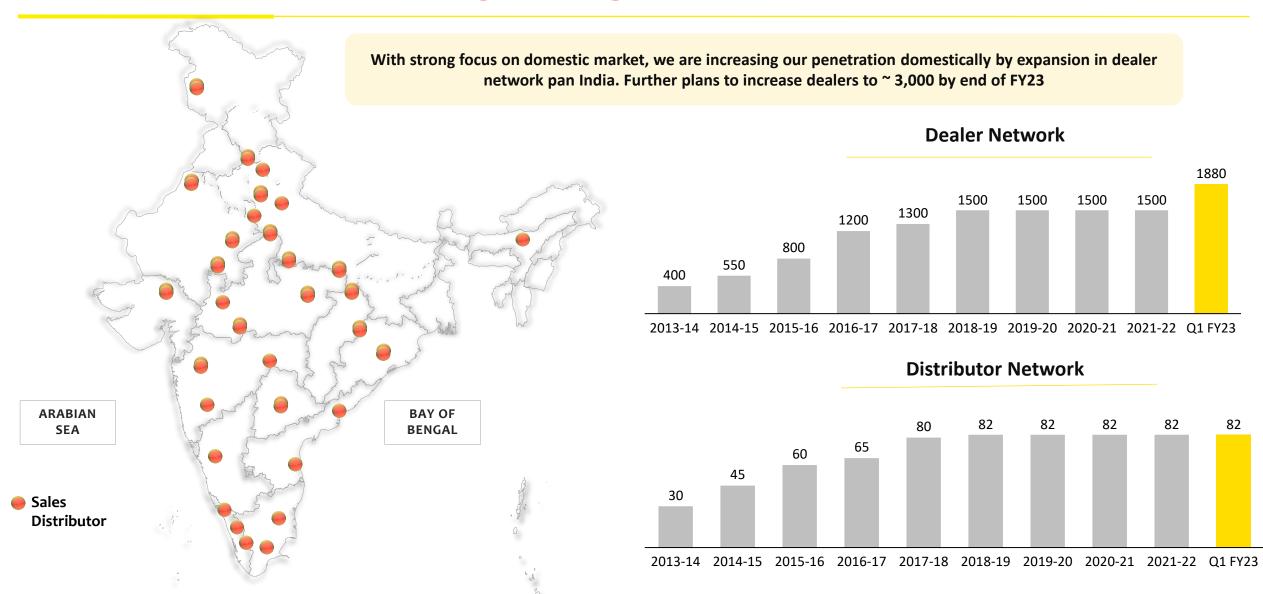
Made to Order

Made as per the customer needs

^{* 1,60,000} units of capacity expansion completed in June 2022




Domestic Presence - Strengthening of our Brands



Map not to scale. All data, information and maps are provided "as is" without warranty or any representation of accuracy, timeliness or completeness



Increasing Presence Across India



- ✓ Increasing Penetration in domestic market through opening of many galleries across India
- ✓ Displaying vast range of 'CARYSIL' products ranging from kitchen sinks, chimneys, hobs, cooktops, faucets, dishwashers, etc.









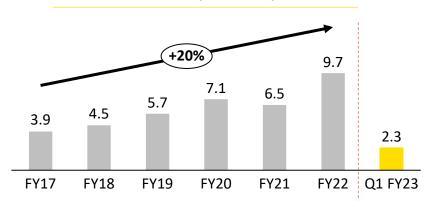
Presence in UK through Acrysil Products Ltd.

(formerly known as Homestyle Products Ltd.)

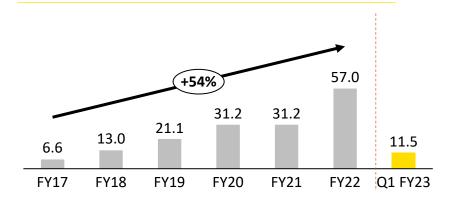
Acrysil holds 100% in Homestyle Products through Acrysil UK Limited

The name of Homestyle Products Limited has been changed to Acrysil Products Limited

Revenues (Mn. GBP)



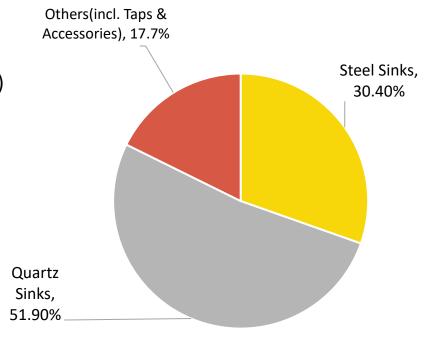
Revenues from Quartz Sink Business (Rs. Crs.)



Products sold under Acrysil Products Ltd.

(formerly known as HomeStyle UK)

- 1. Quartz Sinks
- 2. Steel Sinks
- 3. Others (Incl. Taps & Accessories)



Q1 FY23

Further strengthened Presence in UK through 'Sylmar Technology Limited'

The acquisition is a natural and strategic fit for Acrysil and will catapult the Company into new orbit of growth

Acquisition

Overview

- Tickford Orange Limited (TOL) is the holding company of Sylmar Technology Limited (STL)
- STL is a Manufacturer, distributor and customiser of high-quality solid surface products for kitchen and bathroom, for both domestic and commercial use to a number of markets
- STL has 3 key brands Maia, Minerva and Metis
- It's a leading player in the UK solid surface market with an estimated 35% market share

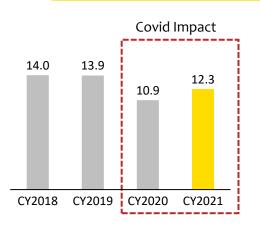
Deal & Consideration

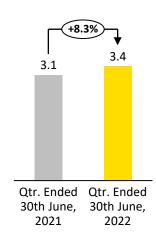
- Acrysil UK Limited, a wholly owned subsidiary of Acrysil Ltd, has acquired 100% shares of the TOL & consequently 100% shares of STL.
- The manufacturing and distribution facility of STL is centrally located in Alfreton, Derbyshire, UK.
- Acrysil UK has acquired 100% equity shares for a total consideration £11m
- TOL is a debt free company

Rationale

- Through acquisition of TOL along with its subsidiary STL, Acrysil UK will strengthen its presence and market share in UK market
- Acquisition will help Acrysil build upon their offerings within the kitchen segment and provide access to the bathroom segment
- Opportunity for Acrysil UK to gain access to loyal customer base of STL thus providing potential new sales channels to sell its existing products
- Open up cross selling opportunities for Acrysil UK
- With this acquisition, expect 40% increase in sales

Revenues (Mn. GBP)

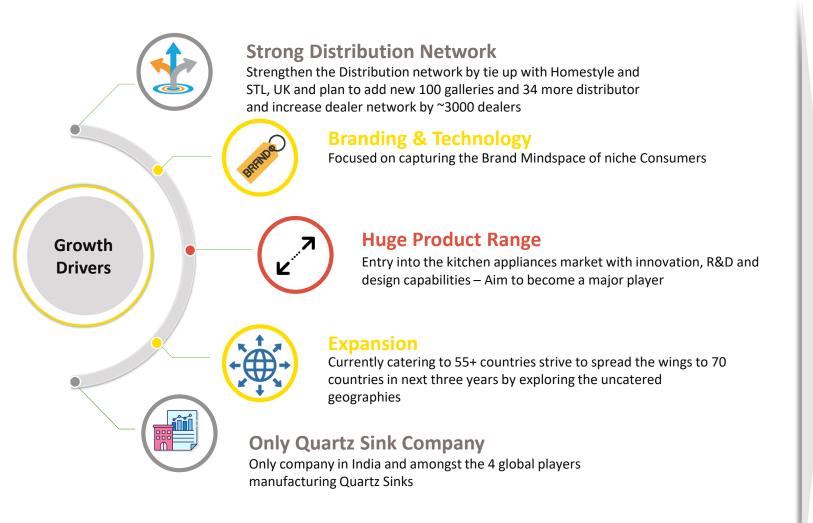


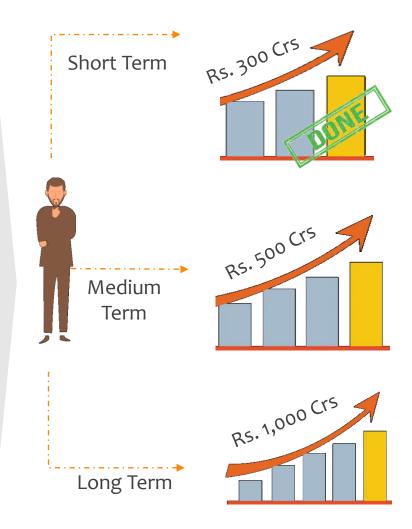


Comments by Mr. Chirag Parekh, Chairman & Managing Director, Acrysil Limited said:

"This acquisition will now allow us to further strengthen our presence and market share in UK market and gain access to a loyal customer base thus providing potential new sales channels and cross-selling opportunities. This will help us build upon our offerings within the kitchen segment and provide access to the bathroom segment."

Multiple Growth Drivers





Historical Financials









Consolidated Profit & Loss Statement

Particulars (Rs. Crs.)	FY22	FY21	FY20
Revenue	483.9	309.7	276.2
Gain / (Loss) on Foreign Exchange	8.5	5.8	-
Total Income	492.4	315.5	276.2
Raw Material	209.5	141.8	137.4
Employee Expenses	29.9	22.2	22.2
Other Expenses	137.5	79.9	70.3
EBITDA	115.5	71.6	46.4
EBITDA Margin (%)	23.5%	22.7%	16.8%
ESOP Expense	3.7	-	-
Other Income	1.6	2.2	4.7
Depreciation	17.7	12.7	11.9
EBIT	95.7	61.1	39.2
EBIT Margin (%)	19.4%	19.4%	14.2%
Finance Cost	9.6	7.3	8.7
Profit Before Tax	86.1	53.8	30.5
Tax	20.8	14.5	7.6
Profit After Tax	65.3	39.3	22.9
PAT After Tax Margin(%)	13.3%	12.5%	8.3%
MI	0.5	0.2	0.8
PAT After MI	64.8	39.1	22.1
PAT After MI Margin(%)	13.2%	12.4%	8.0%



Consolidated Balance Sheet

Assets (Rs. Crs.)	Mar-22	Mar-21	Mar-20
Non-current assets	245.8	170.3	138.8
Property Plant & Equipment	168.3	121.2	97.8
Right to use of assets	12.3	5.0	1.4
Goodwill	23.9	23.9	23.9
Intangible Assets	1.8	1.9	1.7
Capital Work in Progress	20.7	10.0	9.1
Financial Assets			
(i) Others Non-Current Financial Asset	1.6	1.2	1.5
Other Non-Current Assets	17.1	7.1	3.4
Current Assets	307.6	220.9	185.7
Inventories	104.2	54.6	59.7
Financial Assets			
(i) Trade receivables	100.4	83.0	62.3
(ii) Cash and Cash Equivalents	5.3	7.7	5.9
(iii) Bank Balances other than above	6.1	12.4	13.6
(iv) Loans	0.2	0.1	0.1
(v) Other Current Financial Assets	12.6	17.3	10.6
Other Current Assets	32.9	16.7	12.8
Current Tax Assets (Net)	45.9	29.0	20.7
Total Assets	553.3	391.2	324.5

Liabilities (Rs. Crs.)	Mar-22	Mar-21	Mar-20
Total Equity	256.9	194.0	160.2
Share capital	5.3	5.3	5.3
Other Equity	248.4	186.1	152.5
Money received against Share Warrants	-	-	-
Non Controlling Interest	3.2	2.6	2.4
Non-Current liabilities	53.8	31.0	24.3
Financial Liabilities			
(i) Borrowings	38.6	21.7	21.2
Lease Liabilities	9.8	4.6	
Deferred Tax liabilities (Net)	4.6	4.0	2.0
Provisions	0.8	0.7	0.6
Other financial Liabilities	-	-	0.5
Current liabilities	242.6	166.2	140.1
Financial Liabilities			
(i) Borrowings	98.7	79.6	68.4
(ii) Trade payables	79.4	41.8	29.0
(iii) Other Financial Liabilities	3.2	3.2	14.1
Lease Liabilities	3.0	1.0	
Other current liabilities	6.9	7.9	4.5
Provisions	1.6	1.0	0.8
Current Tax Liabilities	49.8	31.8	23.4
Total Liabilities	553.3	391.2	324.5

Consolidated Cash Flow Statement

Particulars (Rs. Crs.)	Mar-22	Mar-21	Mar-20
Net Profit For The Year	65.0	39.3	22.9
Adjustments for: Non-Cash Items / Other Investment or Financial Items	87.0	38.7	29.1
Operating profit before working capital changes	152.0	78.0	51.9
Changes in working capital	-81.3	-20.1	-14.4
Cash generated from Operations	70.7	57.9	37.5
Direct taxes paid (net of refund)	-19.1	-12.4	-7.4
Net Cash from Operating Activities	51.6	45.4	30.1
Net Cash from Investing Activities	-72.5	-34.8	-19.5
Net Cash from Financing Activities	18.4	-8.8	-9.9
Net Decrease in Cash and Cash equivalents	-2.5	1.8	0.8
Add: Cash & Cash equivalents at the beginning of the period	7.7	5.9	5.1
Cash & Cash equivalents at the end of the period	5.3	7.7	5.9



Standalone Profit & Loss Statement

Particulars (Rs. Crs.)	FY22	FY21	FY20
Revenue	388.0	248.3	214.4
Gain / (Loss) on Foreign Exchange	8.3	5.8	4.1
Total Income	396.3	254.2	218.5
Raw Material	163.6	110.2	103.7
Employee Expenses	22.3	16.0	16.7
Other Expenses	120.5	72.7	62.0
EBITDA	87.1	55.3	36.0
EBITDA Margin (%)	22.0%	21.7%	16.5%
ESOP Expense	2.9	-	-
Other Income	6.0	1.5	0.9
Depreciation	16.8	11.6	10.9
EBIT	76.3	45.2	26.0
EBIT Margin (%)	19.3%	17.8%	11.9%
Finance Cost	8.7	6.4	7.8
Profit Before Tax	67.6	38.8	18.2
Tax	16.1	12.1	5.4
Profit After Tax	51.5	26.6	12.8
PAT After Tax Margin(%)	13.0%	10.5%	5.9%



Standalone Balance Sheet

Assets (Rs. Crs.)	Mar-22	Mar-21	Mar-20	Liabilities (Rs. Crs.)	Mar-22	Mar-21	Mar-20
Non-current assets	204.9	145.6	114.4	Total Equity	200.3	151.4	130.3
Property Plant & Equipment	147.0	104.9	83.8	Share capital	5.3	5.3	5.3
Right to use of assets	12.3	5.0	1.4	Other Equity	195.0	146.1	125.0
Goodwill	-	-	-				
Intangible Assets	1.8	1.8	1.7				
Capital Work in Progress	16.7	9.7	6.5				
Financial Assets							
Investments	17.0	14.1	14.1				
Loans	2.5	2.4	2.2	Non-Current liabilities	46.2	26.1	15.5
Other Non-Current Financial Asset	1.5	1.2	1.4	Financial Liabilities			
Other Non-Current Assets	6.0	6.6	3.3	(i) Borrowings	30.6	16.2	11.8
				Deferred Tax liabilities (Net)	5.2	4.8	2.8
				Lease Liabilities	9.8	4.6	-
Current Assets	249.8	176.3	150.7	Provisions	0.7	0.5	0.4
Inventories	75.7	39.0	42.1	Other financial Liabilities	-	-	0.5
Financial Assets				Current liabilities	208.1	144.3	119.2
				Financial Liabilities			
(i) Trade receivables	82.1	60.9	50.9	(i) Borrowings	92.2	74.9	65.1
(ii) Cash and Cash Equivalents	0.9	2.3	1.3	(ii) Trade payables	60.8	31.2	20.1
(iii) Bank Balances other than above	5.9	12.3	13.5	(iii) Other Financial Liabilities	3.1	3.1	8.9
(iv) Loans	0.1	0.1	0.1	Lease Liabilities	3.0	1.0	-
(v) Other Current Financial Assets	12.6	17.3	10.4	Other current liabilities	2.7	4.1	3.0
Other Current Assets	27.6	15.9	20.2	Provisions	1.0	1.0	0.7
Current Tax Assets (Net)	44.8	28.5	12.1	Current Tax Liabilities	45.3	29.0	21.3
Total Assets	454.6	321.9	265.0	Total Liabilities	454.6	321.9	265.0



Standalone Cash Flow Statement

Particulars (Rs. Crs.)	Mar-22	Mar-21	Mar-20
Net Profit For The Year	51.5	26.6	12.8
Adjustments for: Non-Cash Items / Other Investment or Financial Items	44.3	34.0	25.3
Operating profit before working capital changes	95.8	60.6	38.1
Changes in working capital	-30.4	-12.1	-11.8
Cash generated from Operations	65.4	48.5	26.3
Direct taxes paid (net of refund)	-15.7	-10.7	-5.8
Net Cash from Operating Activities	49.7	37.8	20.5
Net Cash from Investing Activities	-65.7	-33.4	-15.6
Net Cash from Financing Activities	14.6	-3.4	-6.1
Net Decrease in Cash and Cash equivalents	-1.4	1.0	-1.2
Add: Cash & Cash equivalents at the beginning of the period	2.3	1.3	2.5
Cash & Cash equivalents at the end of the period	0.9	2.3	1.3

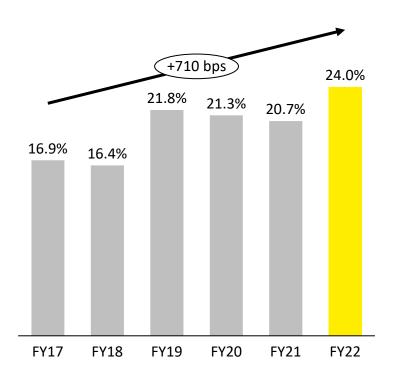


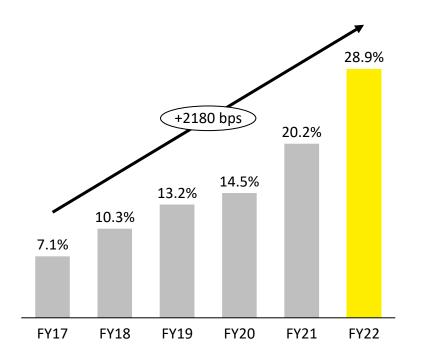
Improving Performance

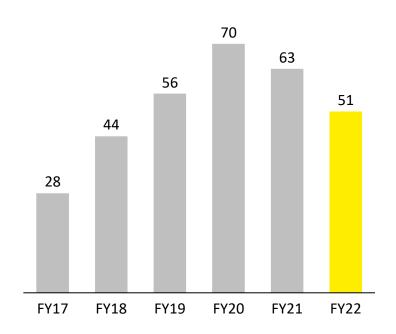
Return on Capital Employed (%)

Return on Equity (%)

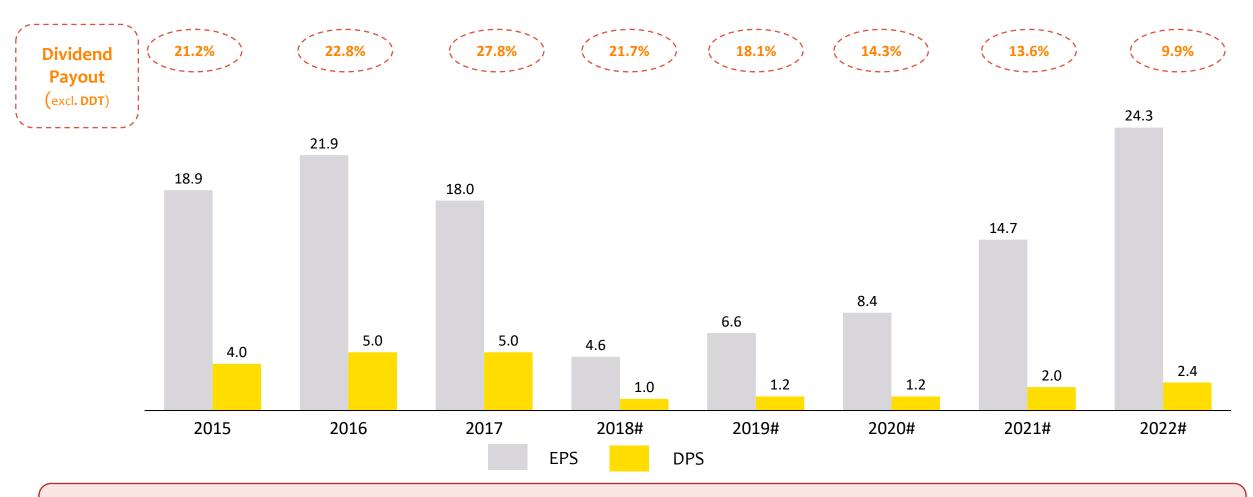
Working Capital Days







Regular Dividend Payout



The Board of Directors have recommended a final dividend of Rs. 1.20 per equity share for Financial Year 2021-2022 in addition to Interim Dividend of Rs. 1.20 per equity share of FV Rs.2 declared on 2nd February 2022. The total dividend is Rs. 2.40 per equity share (120% of FV)

#Adjusted for Split from Face value of Rs. 10 to Face value of Rs. 2



^{*}EPS for FY17 is on basis of I-GAAP Financials





STERNHAGEN GERMANY

For further information, please contact

Company:

Acrysil Limited

CIN: L26914MH1987PLC042283 Mr. Anand Sharma – CFO cfo@acrysil.com

www.acrysilcorporateinfo.com

Investor Relations Advisors:



CIN: U74140MH2010PTC204285
Mr. Rahul Agarwal/ Ms. Khushbu Shah
rahul.agarwal@sgapl.net/ khushbu.shah@sgapl.net
+91 9821438864 / +91 9820601181

www.sgapl.net